Everyone has something creative in them. AMSTERDAM believes in the artist: the artist who opens up his eyes and has the courage to go for it. Who transforms dreams into creations. Use an idea, a vision. Look around you. Surprise and amaze yourself. Dare to dream in color.

The new acrylic markers of AMSTERDAM can help you in this. You can use them quickly and directly! Just like AMSTERDAM acrylic colors, there are both opaque and transparent colors. They are water-based and dry quickly. This allows you to wash your drawing using a brush or sponge, providing the paint is still wet. The markers are also highly suitable for applying your first line drawing. This makes AMSTERDAM markers perfect for expressing your ideas and thoughts in color.

The AMSTERDAM markers are available in 46 colors and 3 sizes: Small (round, 2 mm), Medium (round, 4 mm) and Large (square, 15 mm).

Medium 46 colors 20 colors

All points are reversible and exchangeable.

So allow yourself to be inspired. Start using acrylic markers of AMSTERDAM today.

ADVANTAGES

The acrylic markers of AMSTERDAM offer a number of important advantages:

- Brilliant colors
- Water-based formula
- Waterproof once dry
- Extremely lightfast
- Odorless
- · Can be combined with AMSTERDAM acrylic paint and AMSTERDAM spray paint
- · Can be used on diverse grounds

COMBINE WITH AMSTERDAM ACRYLIC PAINT AND AMSTERDAM SPRAY PAINT

You want to use the acrylic colors, markers and spray cans of AMSTERDAM together? No problem! And because the colors and color numbers of the AMSTERDAM markers, tubes, bottles and spray cans are the same, it is even easier to always select exactly the right color. Enjoy making a masterpiece!



HOW TO USE THE MARKERS

- 1. Shake well before use, until the mixing balls can be clearly heard.
- 2. Push in the tip a number of times.
- 3. Use the marker.
- 4. After use put the top back on the marker correctly.
- 5. When finished store the marker away horizontally.

USE ON DIVERSE GROUNDS

Another advantage of AMSTERDAM acrylic colors, markers and spray paint is that they can be used on a large variety of grounds. These vary from cardboard, wood and canvas to terracotta, paper and fabric. A wonderful opportunity to expand your creative possibilities.

WEBSITE

Do you want to know more about AMSTERDAM? Or are you looking for inspiration? Then visit our website amsterdam.royaltalens.com. Now with even more information and news about AMSTERDAM products, backgrounds, instruction videos, frequently asked questions and much, much more.

For even more inspiration you can follow us on Facebook: www.facebook.com/AmsterdamColour. Or on www.youtube.com/AmsterdamAllAcrylics.



P.O. Box 4, Apeldoorn, NL www.royaltalens.com





AMSTERDAM

AntiActual

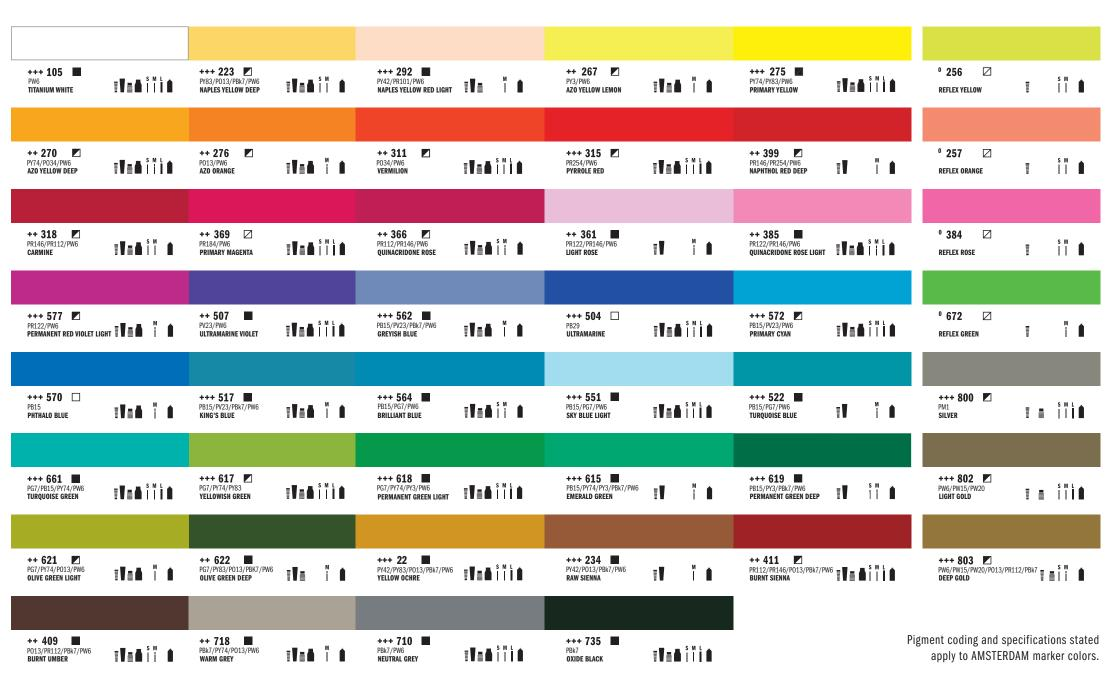
Actual

ACRYLIC MARK

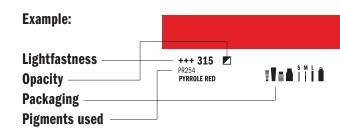
ACRYLIC MARKER

ACRYLIC MARK

STANDARD SERIES + SPECIALTIES REFLEX / METALLICS




EXPLANATION OF SYMBOLS



LIGHTFASTNESS

- +++ at least 100 years lightfast under museum conditions
- ++ 25-100 years lightfast under museum conditions.
- 0-10 years lightfast under museum conditions

The lightfastness of AMSTERDAM All Acrylics has been tested according to the ASTM norm D4303. The illustrated colors correspond to real colors as much as possible.



OPACITY/ TRANSPARENCY

Depending on the type of pigment a color is either (semi-) transparent or (semi-)opaque. The symbols stand for:

- □ transparent
- **▼** semi-opaque
- opaque

THE PIGMENTS – COLOR INDEX

The pigments used in AMSTERDAM acrylic paint have been indicated according to the Color Index. This Color Index is an internationally used system for pigments and dyes that is used in all types of paint. The system is based on a number and name associated to the chemical structure. The abbreviations mean the following:

PW: pigment white
PO: pigment orange
PB: pigment blue
PG: pigment green

PG: pigment green Pbk: pigment black PY: pigment yellow
PR: pigment red
PV: pigment violet
Pbr: pigment brown